INTRO

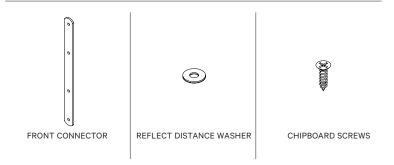
When connecting fronts of the REFLECT design (besides the standard front connector package) additional distancing shims are needed.

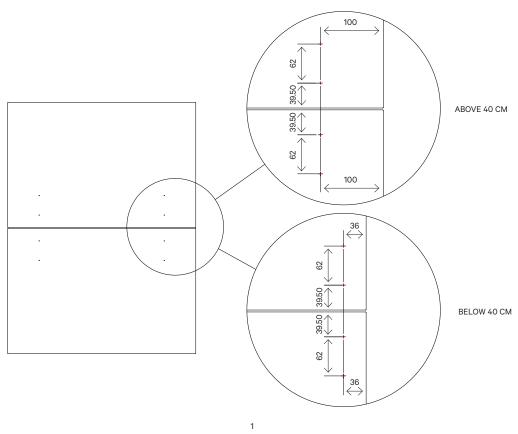
This is what you need (items not to scale):

2x Front Connector

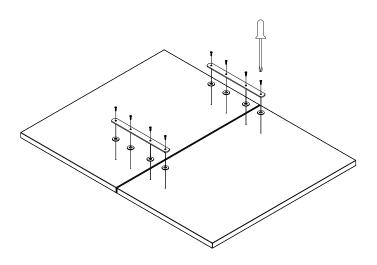
8x REFLECT Distance Washer

8x Chipboard Screws



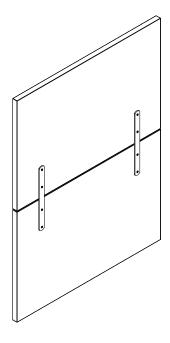


MEASURE AND MARK THE POSITION OF THE SCREWS DEPENDING ON THE WIDTH OF YOUR FRONTS. ALL DIMENSIONS ON THE ILLUSTRATION ARE IN MM.



2

FASTEN THE FRONT CONNECTOR ONTO THE FRONTS WITH SCREWS. THE REFLECT DISTANCE WASHERS SHOULD BE PLACED BETWEEN THE FRONT AND THE FRONT CONNECTOR.



FINISHED PRODUCT